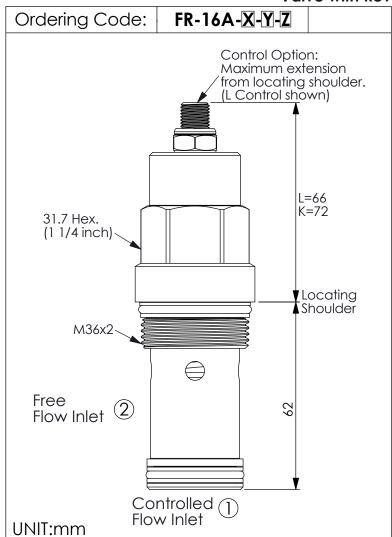
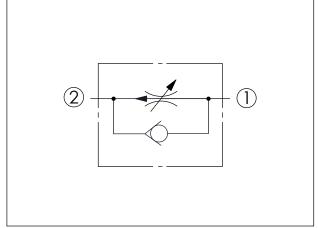


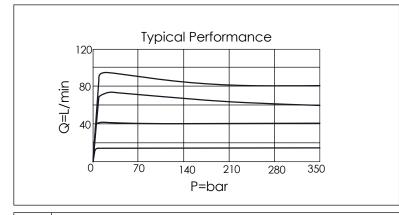
FLOW CONTROL VALVE

(Fully Adjustable Pressure Compensated Flow Control Valve with Reverse Flow Check and Sharp-Edge Orifice)





TECHNICAL DATA				
Max. pressure:	350	bar		
Rated flow:	95	l/min		
Cavity-Tooling:	16A-2			
Installation torque:	200-215	Nm		
Weight:	0.52	kg		
Accurate pressure compensated control requires that a 200 psi(14 bar) minimum pressure differential be maintained across the valve.				



X	OPERATION		
20	Standard Type		

Υ	FLOW SETTING		
	0.8 to 95 LPM		
A	0.0 10 73 El 1W		

Z	OPTIONS		
L	Leakproof hex. socket screw.		
K	Handknob with Lock Konb.		
Т	Three-winged Handknob Kit.		

Rev.110525 B.324.103