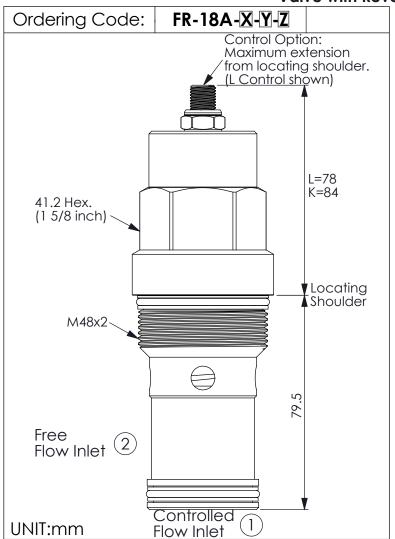
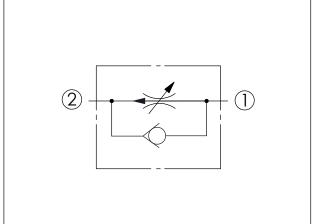


FLOW CONTROL VALVE

(Fully Adjustable Pressure Compensated Flow Control Valve with Reverse Flow Check and Sharp-Edge Orifice)

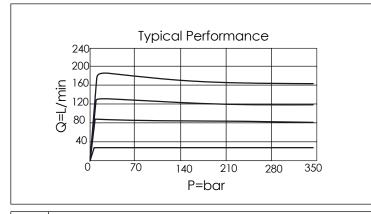




TECHNICAL DATA

Max. pressure:	350	bar	
Rated flow:	200	I/min	
Cavity-Tooling:	18A-2		
Installation torque:	465-500	Nm	
Weight:	1.22	kg	
Accurate pressure compensated control requiresthat a 200 psi(14 bar) minimum pressure differential be			

maintained across the valve.



X	OPERATION		
20	Standard Type		

Υ	FLOW SETTING	
•		
Α	1.0 to 200 LPM	

Z	OPTIONS		
L	Leakproof hex. socket screw.		
K	Handknob with Lock Konb.		
Т	Three-winged Handknob Kit.		

Rev.110525 B.324.104